

# SPECIFICATION & FEATURES

# **DESCRIPTION:**

Centaur's 4" Square (4S) Deep Boxes are used to install light ng fixtures, switches, and receptacles in ceilings and walls. They are constructed from 16 gauge galvanized steel. These 2-1/8" deep, welded boxes include metal clad cable clamps and knockouts for easy installat on. Selected models include brackets to directly mount on a stud or a raised ground emboss and pre-assembled 3-way, with a 10-32 ground screw and a 7" long, solid #12AWG pigtail.

# **CERTIFICATION:**

UL file E227970, conforms to UL514A. acceptable for use in 2-hour fire rated walls.

# **FEATURES**

#### Knockout:

50: 1/2" K.O.; Loom: Loom Pryouts; MKO: Moon K.O. (1/2" and 3/4" K.O.) **Pigtail Features:** 

PT: 7" Solid Cu. #12AWG Pigtail Pre-assembled with Ground Emboss and 10-32 Ground Screw

#### Bracket:

FB: (L: 7-3/8", W: 1-9/16") Offset (Flush) Mounts on flat side of stud B: (L: 3", W: 2") Offset (Flush) Face mounts on front edge of wood stud WB: (L: 7-1/2", W: 1-9/16") Offset (Flush) With positioning spurs to mount box on side of stud

MS: (L: 2-1/2", W: 1-3/8") Offset (Flush) Self-Gripping Metal Stud Bracket with Box Support Clip. Engages on either side of metal stud. U.S. Patent No.: 8,262,043

#### **BX/MC Clamp:**

Accommodates Metal Clad Cables from size #14-2 to #10-4. All MC series boxes are suitable for use with MCAP<sup>TM</sup>-Aluminum (MCAP is a trademark of Southwire Company)

### CONFIGURATION DATA

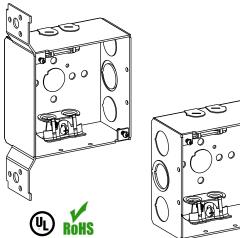
Catalog No.	Bracket& Setback	Knockouts		Std.
		Sides	Bottom	Pkg.
CM-4SDB-MC	-	(4)-1/2", (2)-MKO, (4)-Loom	(1)-1/2"	24
CM-4SDB-MC-B	B, Flush	(2)-1/2", (1)-MKO, (4)-Loom	(1)-1/2"	24
CM-4SDB-MC-FB	FB, Flush	(2)-1/2", (1)-MKO, (4)-Loom	(1)-1/2"	24
CM-4SDB-MC-FB-PT	FB, Flush	(2)-1/2", (1)-MKO, (4)-Loom	(1)-1/2"	24
CM-4SDB-MC-MS	MS, Self- Gripping	(2)-1/2", (1)-MKO, (4)-Loom	(1)-1/2"	24
CM-4SDB-MC-MS-PT	MS, Self- Gripping	(2)-1/2", (1)-MKO, (4)-Loom	(1)-1/2"	24
CM-4SDB-MC-WB	WB, Flush	(2)-1/2", (1)-MKO, (4)-Loom	(1)-1/2"	24

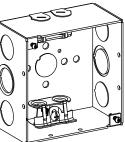
Catalog Number

Notes

Job/Title

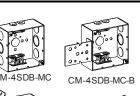
# CM-4SDB **4" SQUARE WELDED DEEP** BOXES 2-1/8" DEEP WITH BX/MC





# DIMENSIONS

Width: 4" Height: 4" Depth: 2-1/8" Cu.ln.: 30.3





CM-4SDB-MC-FB



CM-4SDB-MC-FB-PT CM-4SDB-MC-MS CM-4SDB-MC-MS-PT



CM-4SDB-MC-WB